Thickness Gauges



Page	Model	Reading mm	Range mm	Depth of jaw mm	Lifting device	Contact points standard	Contact points available on reque
134	K 15	0.1	10	15	no	6.35 mm Ø flat] 10 mm Ø flat,
134	K 15/2	0.1	20	15	no	6.35 mm Ø flat	∫ convex or spherical
118 118	K 50 K 50 with	0.1	10	50	no	С	a, b, d or e
	lifting device	0.1	10	50	yes	С	a, b, d or e
19	K 50/2	0.1	20	50	no	С	a, b, d or e
19	K 50/3	0.1	30	50	no	С	a, b, d or e
21	K 50/5	0.1	50	50	no	С	a, b, d or e
20	K 100	0.1	30	100	no	С	a, b, d or e
22	K 200	0.1	30	200	yes	С	a, b, d or e
23	K 300	0.1	30	300	yes	С	a, b, d or e
23	K 400	0.1	30	400	yes	С	a, b, d or e
24	K 600/50	0.1	50	600	yes	С	a, b, d or e
35	J 12	0.01	8	12	yes	6.35 mm Ø flat	spherical
35	J 15	0.01	10	18	yes	6.35 mm Ø flat	₹ 10 mm Ø flat,
	J 45	0.01	10	45	yes	6.35 mm Ø flat	∫ convex or spherical
25 26	J 50 J 50 with	0.01	10	50	no	С	a, b, d or e
	lifting device	0.01	10	50	yes	С	a, b, d or e
27	JD 50	0.01	12.5	50	yes	С	a, b, d or e
27	JD 50 TOP	0.01	12.5	50	yes	С	a, b, d or e
_,	J 50 /30	0.01	30	50	no	C	a, b, d or e
	J 50/30 with					-	2,2,200
	lifting device	0.01	30	50	yes	С	a, b, d or e
28	JD 50/25	0.01	25	50	yes	С	a, b, d or e
36 36	J 50 R J 50 R without	0.01	5	50	yes	rollers	2, 2, 2 3: 3
00	side discs	0.01	5	50	yes	rollers without sid	le discs
	JD 50 R JD 50 R without	0.01	12.5	50	yes	rollers	
	side discs	0.01	12.5	50	yes	rollers without sid	le discs
37	J 50 W	0.01	10	50	yes	pin with collar for	
37	JD 50 W	0.01	12.5	50	yes	pin with collar for	
42	J 50/3 WP	0.01	20	50	no	for corrugated bo	
29	J 100	0.01	10	100	yes	C C	a, b, d or e
27	JD 100	0.01	12.5	100	yes	С	a, b, d or e
27	JD 100 JD 100 TOP	0.01	12.5	100	yes	С	a, b, d or e
_ /	J 100/30	0.01	30	100	yes	C	a, b, d or e
28	JD 100/25	0.01	25	100	yes	С	a, b, d or e
29	J 200	0.01	10	200	yes	C	a, b, d or e
_,	JD 200	0.01	12.5	200	yes	C	a, b, d or e
	J 200/30	0.01	30	200	yes	C	a, b, d or e
	JD 200/25	0.01	25	200	yes	C	a, b, d or e
41	9037-2	0.01	28	200	yes	flat to DIN EN ISO	
	J 300	0.01	10	300	yes	C	a, b, d or e
	JD 300	0.01	12.5	300	yes	C	a, b, d or e
38	F 1000/30	0.001	1	30	yes	6.35 mm Ø flat	convex R 15 or R 40,
39	F 1101/30	0.001	1	30	yes	6.35 mm Ø flat	
39	F 1101/30-0.1	0.001	0.1	30	yes	6.35 mm Ø flat	flat 10 mm Ø,
40	FD 1000/30-3	0.001	3	30	yes	6.35 mm Ø flat	spherical
30	F 50	0.001	5	50	yes	С	a, b, d or e
31	FD 50	0.001	12.5	50	yes	С	a, b, d or e
	FD 50 TOP	0.001	12.5	50	yes	С	a, b, d or e
	FD 50/25	0.001	25	50	yes	С	a, b, d or e
	FD 100/25	0.001	25	100	yes	С	a, b, d or e
31	FD 200/25	0.001	25	200	yes	С	a, b, d or e

The contact points listed in the column ,standard' will be mounted unless the order calls for specials. Thickness Gauges can be supplied with contact points listed in the column ,available on request' without extra costs. Schematic diagrams of the contact points style a, b, c, d and e can be found on page 117. Thickness Gauges adding ,D' in the model designation possess a digital indicating instrument.

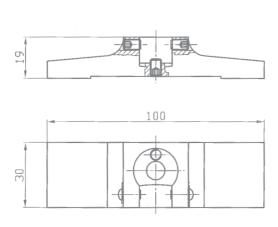
Technical merits

of our Dial Thickness Gauges with large frame depth



Stand 2.1670

This Stand converts the Dial Thickness Gauges K 50, K 100, J 50, J 100 and F 1101/30 as well as the respective digital models, designed for hand-held use, to table models. Retrofitting this Stand to older models is possible.





Contact Points

for Dial Thickness Gauges with large frame depth

Dial Thickness Gauges are used for measuring the thickness of a very wide range of materials such as leather, paperboard, paper, felt, rubber, glass, sheet, metal, films, plywood and plastics. The shape of the contact points should be adapted to the material being measured.

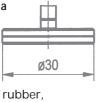
We normally supply all our Dial Thickness Gauges with contact points to form c as standard, unless otherwise stated in this catalogue. Gauges can be supplied with other forms of contact points (a, b, d or e) at no extra cost. Should you require non standard

contact points, please state on your order the type of contact points we must supply (for example: Dial Thickness Gauge J 50 with contact points form a).

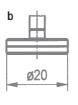
Special flat contact points up to diameter of 56 mm are available at additional cost. These include contact points with precise contact area, for example \emptyset of 11.3 m to give 1 cm² of contact area.

A new attachment, 3.2272, with a female thread M 2.5 is available for Dial Thickness Gauges models K and J 50 - 300. This attachment enables the use of profiled contact points shown on the catalogue pages 89 and 90.





felt, soft materials



soft leather, cardboard, paper, foils



hard leather, plywood, fibrous plates



sheets, hard materials

Dial Thickness Gauge K 50

In standard version the Dial Thickness Gauge K 50 will be supplied with contact points form c.

When ordering, please state whether you require another form of contact points than form c. The forms of contact points a, b, d or e are available at the same price. Flat special contact points with special diameters of up to 56 mm Ø are available for a surcharge.

Spare Dial Gauge for K 50

The Spare Dial Gauge for K 50 is supplied without the extension 3.2236. This extension with M 3 male thread is required for mounting the upper contact points form a and b. When fitting contact points form a or b then it is necessary to order this extension.

For a surcharge we will supply the Spare Dial Gauge for K 50 with the upper contact point form a, b, c, d or e.

Dial Thickness Gauge I	K 50
Reading	0.1 mm
Range	10 mm
Range per revolution	10 mm
Bezel-Ø	58 mm
Depth of jaw	50 mm
Accuracy according to	manufacturing standard 0.0500.9.0004,
	hysteresis fu however not checked
Standard contact point	form c
Optional contact points	forms a, b, d or e

Spare Dial Gauge for K	50
Reading	0.1 mm
Range	10 mm
Range per revolution	10 mm
Bezel-Ø	58 mm
Stem-Ø	8 h 6
Accuracy according to	manufacturing standard 0.0500.9.0004,
	hysteresis fu however not checked
Standard contact point	without
Optional contact points	forms a, b, c, d or e



Model K 50 with lifting device has the same technical specification as model K 50 with pressure lever. At rest the contact points are closed. This style has the advantage that the contact pressure of 0.4 N \pm 20% is applied independently of the user. The **Spare Dial Gauge for K 50 with lifting device** will be supplied without lifting device unless requested on the order.

Dial Thickness Gauge K 50/2 Dial Thickness Gauge K 50/3



The Dial Thickness Gauges K 50/2 and K 50/3 differ only in measuring range and the kind of revolution counter. On model K 50/3 the counter is designed as linear auxiliary scale while on model K 50/2 it is a revolution counter with a small hand.

Dial Thickness Gauge H	C 50/2
Reading	0.1 mm
Range	20 mm
Range per revolution	10 mm
Bezel-Ø	58 mm
Depth of jaw	50 mm
Accuracy according to	manufacturing standard 0.0500.9.0004,
	hysteresis fu however not checked
Standard contact point	form c
Optional contact points	forms a, b, d or e

Dial Thickness Gauge K	50/3
Reading	0.1 mm
Range	30 mm
Range per revolution	10 mm
Bezel-Ø	58 mm
Depth of jaw	50 mm
Accuracy according to	manufacturing standard 0.0500.9.0004,
	hysteresis fu however not checked
Standard contact point	form c
Optional contact points	forms a, b, d or e



On request the models K 50/2 and K 50/3 are also available with a lifting device.

On both of these models a spring produces the measuring force. Thus the contact pressure is independent of the user.

Please request our offers.

50/2
0.1 mm
20 mm
10 mm
58 mm
8 h 6
manufacturing standard 0.0500.9.0004,
hysteresis fu however not checked
without
forms a, b, c, d or e

Spare Dial Gauge for K	50/3
Reading	0.1 mm
Range	30 mm
Range per revolution	10 mm
Bezel-Ø	58 mm
Stem-Ø	8 h 6
Accuracy according to	manufacturing standard 0.0500.9.0004,
	hysteresis fu however not checked
Standard contact point	without
Optional contact points	forms a, b, c, d or e

Dial Thickness Gauge K 100

In standard version the Dial Thickness Gauge K 100 will be supplied with contact points form c.

Delivery with contact points form a, b, d or e only when stated in the order. Special contact points are available on request.

Spare Dial Gauge for K 100

The Spare Dial Gauges for model K 100 will be supplied just like all the other Spare Dial Gauges without the upper contact point.

For a surcharge we will supply the Spare Dial Gauge for K 100 with the upper contact point form a, b, c, d or e.

Dial Thickness Gauge H	C 100
Reading	0.1 mm
Range	30 mm
Range per revolution	10 mm
Bezel-Ø	58 mm
Depth of jaw	100 mm
Accuracy according to	manufacturing standard 0.0500.9.0004,
	hysteresis fu however not checked
Standard contact point	form c
Optional contact points	forms a, b, d or e

Spare Dial Gauge for K 100		
Reading	0.1 mm	
Range	30 mm	
Range per revolution	10 mm	
Bezel-Ø	58 mm	
Stem-Ø	8 h 6	
Accuracy according to	manufacturing standard 0.0500.9.0004,	
	hysteresis fu however not checked	
Standard contact point	without	
Optional contact points	forms a, b, c, d or e	



Dial Thickness Gauge K 50/5

Spare Dial Gauge for K 50/5



In standard version the Dial Thickness Gauge K 50/5 will be supplied with contact points form c. Delivery with contact points form a, b, d or e only when stated in the order.

The Dial Thickness Gauge K 300/50 with 300 mm jaw depth and 50 mm measuring range can be delivered as special variant.

Please request our offers.

Dial Thickness Gauge k	C 50/5
Reading	0.1 mm
Range	50 mm
Range per revolution	10 mm
Bezel-Ø	58 mm
Depth of jaw	50 mm
Accuracy according to	manufacturing standard 0.0500.9.0004,
	hysteresis fu however not checked
Standard contact point	form c
Optional contact points	forms a, b, d or e

The Spare Dial Gauge for K 50/5 will be supplied without an upper contact point. For a surcharge we will supply the Spare Dial Gauge for K 50/5 with the upper contact point form a, b, c, d or e.

Delivery is without push rod, compression spring and push button. These spare parts are separately available.

Spare Dial Gauge for K 50/5			
Reading	0.1 mm		
Range	50 mm		
Range per revolution	10 mm		
Bezel-Ø	58 mm		
Stem-Ø	8 h 6		
Accuracy according to	manufacturing standard 0.0500.9.0004,		
	hysteresis fu however not checked		
Standard contact point	without		
Optional contact points	forms a, b, c, d or e		



Dial Thickness Gauge K 200

The Dial Thickness Gauge K 200 possesses a lifting device and thus the contact force is independent of the user.

For the model K 200 in standard version the contact force is 1.5 N. Specials with increased or reduced contact force are available on request with values listed in the table below the illustration.

Dial Thickness Gauge	K 200
Reading	0.1 mm
Range	30 mm
Range per revolution	10 mm
Bezel-Ø	58 mm
Depth of jaw	200 mm
Accuracy according to	manufacturing standard 0.0500.9.0004,
	hysteresis fu however not checked
Standard contact point	form c
Optional contact points	forms a, b, d or e

Spare Dial Gauge for K 200 – K 400

The Spare Dial Gauges for models K 200, K 300 and K 400 are of the same design. They will be supplied just like all the other Spare Dial Gauges without contact point.

For a surcharge we will supply the Spare Dial Gauge for K 200 - K 400 with the upper contact point form a, b, c, d or e.

Spare Dial Gauge for K	200 – K 400
Reading	0.1 mm
Range	30 mm
Range per revolution	10 mm
Bezel-Ø	58 mm
Stem-Ø	8 h 6
Accuracy according to	manufacturing standard 0.0500.9.0004,
	hysteresis fu however not checked
Standard contact point	without
Optional contact points	forms a, b, c, d or e

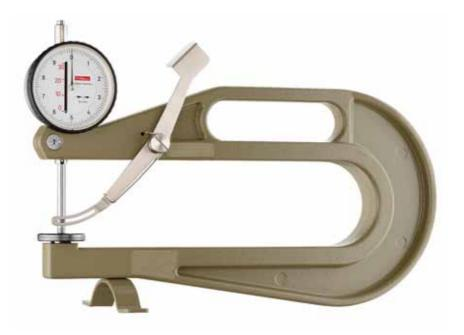


Table of Contact Force				
Model	Standard Force	Reduced Force	Increased Force	
K 50 with lifting device	0.4 N	_	1.2 N	
K 200	1.5 N	0.9 N	2.5 N	
K 300	1.5 N	0.9 N	2.5 N	
K 400	1.5 N	0.9 N	2.5 N	

Variants with push-on rod and additional weights on request.

Dial Thickness Gauges K 300 and K 400 Additional weigths for K 200 - K 400



The Dial Thickness Gauges K 200, K 300 and K 400 have the same form of jaw. Only the depth of jaw is

The use of aluminium for the body of the instruments makes them light and easy to handle. A mounting device makes it possible to use them as a table unit.

Additional weights are available to increase the contact pressure on Dial Thickness Gauges K 200 to

These weights can be attached to the shaft at the top of the Dial Gauge.

Please contact us for further details.

Dial Thickness Gauge I	(300
Reading	0.1 mm
Range	30 mm
Range per revolution	10 mm
Bezel-Ø	58 mm
Depth of jaw	300 mm
Accuracy according to	manufacturing standard 0.0500.9.0004,
	hysteresis fu however not checked
Standard contact point	form c
Optional contact points	forms a, b, d or e

Dial Thickness Gauge K	3 400
Reading	0.1 mm
Range	30 mm
Range per revolution	10 mm
Bezel-Ø	58 mm
Depth of jaw	400 mm
Accuracy according to	manufacturing standard 0.0500.9.0004,
	hysteresis fu however not checked
Standard contact point	form c
Optional contact points	forms a, b, d or e



We also offer a Dial Thickness Gauge with enlarged frame with jaw depth of 300 mm and extended measuring range of 50 mm or 80 mm. This instrument can be delivered with readings of 0.1 mm resp. 0.01 mm. All variations are furnished with push button and stand. Please request our offers.

Dial Thickness Gauge K 600/50

The Dial Thickness Gauge K 600/50 possesses a lifting device and thus the contact force is independent of the user.

For the model K 600/50 in standard version the contact force is 1.1 N \pm 20%. Specials with increased or reduced contact force are available on request with values of 0.7 resp. 2.0 N \pm 20%.

Spare Dial Gauge for K 600/50

The Spare Dial Gauge for model K 600/50 will be supplied just like all the other Spare Dial Gauges without contact point.

For a surcharge we will supply the Spare Dial Gauge for K 600/50 with the upper contact point form a, b, c, d or e.

600/50
0.1 mm
50 mm
10 mm
58 mm
600 mm
manufacturing standard 0.0500.9.0004,
hysteresis fu however not checked
form c
forms a, b, d or e

Spare Dial Gauge for K	600/50
Reading	0.1 mm
Range	50 mm
Range per revolution	10 mm
Bezel-Ø	58 mm
Stem-Ø	8 h 6
Accuracy according to	manufacturing standard 0.0500.9.0004,
	hysteresis fu however not checked
Standard contact point	without
Optional contact points	forms a, b, c, d or e



Dial Thickness Gauge J 50

Spare Dial Gauge for J 50



In standard version the Dial Thickness Gauge J 50 will be supplied with contact points form c.

When ordering, please state whether you require another form of contact points than form c. The forms of contact points a, b, d or e are available at the same price. Flat special contact points with special diameters of up to 56 mm \emptyset are available for a surcharge.

The Spare Dial Gauge for J 50 will be supplied without contact point.

For a surcharge we will supply the Spare Dial Gauge for J 50 with the upper contact point form a, b, c, d or e.

Dial Thickness Gauge J	50
Reading	0.01 mm
Range	10 mm
Range per revolution	1 mm
Bezel-Ø	58 mm
Depth of jaw	50 mm
Accuracy according to	DIN 878
	hysteresis fu however not checked
Standard contact point	form c
Optional contact points	forms a, b, d or e

Spare Dial Gauge for J	50
Reading	0.01 mm
Range	10 mm
Range per revolution	1 mm
Bezel-Ø	58 mm
Stem-Ø	8 h 6
Accuracy according to	DIN 878
	hysteresis fu however not checked
Standard contact point	without
Optional contact points	forms a, b, c, d or e



Another Dial Thickness Gauge of the same family is J 50/30 (depth of jaw 50 mm, range 30 mm).

Dial Thickness Gauge J 50

with lifting device

The Dial Thickness Gauge J 50 possesses a lifting device and thus the contact force is independent of the user.

For the model J 50 in standard version the contact force is 1.2 N. Specials with increased or reduced contact force are available on request with values listed in the table below the illustration.

Dial Thickness Gauge J 50 with lifting device		
Reading	0.01 mm	
Range	10 mm	
Range per revolution	1 mm	
Bezel-Ø	58 mm	
Depth of jaw	50 mm	
Accuracy according to	DIN 878	
	hysteresis fu however not checked	
Standard contact point	form c	
Optional contact points	forms a, b, d or e	

Spare Dial Gauge for J 50

with lifting device

The Spare Dial Gauge for model J 50 with lifting device will be delivered like all other Spare Dial Gauges without lifting device and contact point.

For a surcharge we will supply the Spare Dial Gauge for J 50 with the upper contact point form a, b, c, d or e.

Spare Dial Gauge for J	50 with lifting device
Reading	0.01 mm
Range	10 mm
Range per revolution	1 mm
Bezel-Ø	58 mm
Stem-Ø	8 h 6
Accuracy according to	DIN 878
	hysteresis fu however not checked
Standard contact point	without
Optional contact points	forms a, b, c, d or e
<u> </u>	



odel	Standard Force	Reduced Force	Increased Force
0 with lifting device	1.2 N	0.6 N	2.0 N
0/30 with lifting device	1.0 N	1.2 N	3.0 N
00	1.2 N	0.6 N	2.0 N
00	2.0 N	1.2 N	3.0 N
00/30	2.0 N	1.2 N	3.0 N

Digital Thickness Gauge JD 50

Digital Thickness Gauge JD 50 TOP



with lifting device

with lifting device

The large digital display has a good visual perception for easy reading of the measuring result. The use of aluminium for the body of the instruments makes them light and easy to handle.

Digital Thickness Gauge JD 50 with lifting device		
Resolution	0.01 mm / .0005"	
Range	12.5 mm / .500"	
Depth of jaw	50 mm	
Power supply	on Lithium battery 3 V	
Battery life	8000 h	
Output	RS 232 or USB	
Working temperature	+5 °C - +40 °C	
Maximum error	20 µm, hysteresis fu not checked	
Contact force	0.7 N ± 20%	
Standard contact point	form c	
Optional contact points	forms a, b, d or e	

Digital Thickness Gauge J	D 50 TOP with lifting device
Resolution	0.01 mm / .0005"
Range	12.5 mm / .500"
Depth of jaw	50 mm
Power supply	on Lithium battery 3 V
Battery life	3 years
Output	Opto RS 232, USB or Digimatic
Working temperature	+10 °C - +40 °C
Maximum error	20 μm, hysteresis fu not checked
Contact force	0.6 N ± 20%
Standard contact point	form c
Optional contact points	forms a, b, d or e





Our models JD 100 and JD 100 TOP have exactly the same technical data, but a jaw depth of 100 mm.

Digital Thickness Gauge JD 50/25

with lifting device

Digital Thickness Gauge JD 100/25

with lifting device

The use of a frame with large frame height together with a Digital Dial Indicator with 25 mm measuring range and a lifting device results in a Thickness Gauge which combines the advantages of easy handling and large measuring range suitable for various applications. Together with the Stand 2.1670 this converts a portable instrument quickly without complications to a table instrument.

The following functions can be used for all Digital Dial Gauges in connection with our Thickness Gauges:

- Zero setting
- Data transmission
- mm/inch selection
- Memory set Hold
- Personalising the functions

- Selection of measuring direction
- Preset value recall

Digital Thickness Gauge	JD 50/25 with lifting device
Resolution	0.01 mm / .0005"
Range	25 mm / 1"
Depth of jaw	50 mm
Power supply	on Lithium battery 3 V
Battery life	8000 h
Output	RS 232 or USB
Working temperature	+5 °C - +40 °C
Maximum error	20 µm, hysteresis fu not checked
Contact force	0.8 N ± 20%
Standard contact point	form c
Optional contact points	forms a, b, d or e

Digital Thickness Gauge JD 100/25 with lifting device	
Resolution	0.01 mm / .0005"
Range	25 mm / 1"
Depth of jaw	100 mm
Power supply	on Lithium battery 3 V
Battery life	8000 h
Output	RS 232 or USB
Working temperature	+5 °C - +40 °C
Maximum error	20 μm, hysteresis fu not checked
Contact force	0.8 N ± 20%
Standard contact point	form c
Optional contact points	forms a, b, d or e



Other models of Digital Thickness Gauges of the same family:

Digital Thickness Gauge FD 50/25
 resolution 0.001 mm / .00005"
 range 25 mm / 1"
 depth of jaw 50 mm

Digital Thickness Gauge FD 100/25
 resolution 0.001 mm / .00005"
 range 25 mm / 1"
 depth of jaw 100 mm

Model shown: JD 50/25

Dial Thickness Gauge J 100

Dial Thickness Gauge J 200



Dial Thickness Gauges J 100 and J 200 differ only by their jaw depth and by the kind of lifting device. On model J 100 the latter is positioned on top of the Dial Gauge. On the Dial Thickness Gauge J 200 the lifting lever is attached to a pin through the measuring spindle.

Dial Thickness Gauge J 10	00
Reading	0.01 mm
Range	10 mm
Range per revolution	1 mm
Bezel-Ø	58 mm
Depth of jaw	100 mm
Accuracy according to	DIN 878
	$\ \hbox{hysteres is fu however not checked}$
Contact force	1.2 N ± 20%
Standard contact point	form c
Optional contact points	forms a, b, d or e

Dial Thickness Gauge J	200
Reading	0.01 mm
Range	10 mm
Range per revolution	1 mm
Bezel-Ø	58 mm
Depth of jaw	200 mm
Accuracy according to	DIN 878
	hysteresis fu however not checked
Contact force	2.0 N ± 20%
Standard contact point	form c
Optional contact points	forms a, b, d or e





The **Dial Thickness Gauge J 200/30** is supplied with the same jaw as model J 200. The Dial Gauge has however a measuring range of 30 mm and a second concentric hand. This concentric hand allows easy and safe reading of the Dial Gauge.

Spare Dial Gauge for J 10	00
Reading	0.01 mm
Range	10 mm
Range per revolution	1 mm
Bezel-Ø	58 mm
Stem-Ø	8 h 6
Accuracy according to	DIN 878
	hysteresis fu however not checked
Standard contact point	without
Optional contact points	forms a, b, c, d or e

Spare Dial Gauge for J 2	00
Reading	0.01 mm
Range	10 mm
Range per revolution	1 mm
Bezel-Ø	58 mm
Stem-Ø	8 h 6
Accuracy according to	DIN 878
	hysteresis fu however not checked
Standard contact point	without
Optional contact points	forms a, b, c, d or e

Dial Thickness Gauge F 50

with lifting device

High resolution while offering a relative large measuring range distinguishes this Dial Thickness Gauge.

In standard version the Dial Thickness Gauge F 50 will be supplied with contact points form c. When ordering, please state whether you require another form of contact points than form c. The forms of contact points a, b, d or e are available at the same price.

Spare Dial Gauge for F 50

with lifting device

Spare Dial Gauges for the model F 50 with lifting device will be supplied like all the other Spare Dial Gauges without lifting device and without contact point.

Delivery of a Spare Dial Gauge for F 50 with the upper contact point form a, b, c, d or e at a surcharge.

Dial Thickness Gauge F 50 with lifting device	
Reading	0.001 mm
Range	5 mm
Range per revolution	0.2 mm
Bezel-Ø	58 mm
Depth of jaw	50 mm
Accuracy according to	manufacturing standard 0.0500.9.0001,
	hysteresis fu however not checked
Contact force	1.7 N ± 20%
Standard contact point	form c
Optional contact points	forms a, b, d or e

Spare Dial Gauge for F	50 with lifting device
Reading	0.001 mm
Range	5 mm
Range per revolution	0.2 mm
Bezel-Ø	58 mm
Stem-Ø	8 h 6
Accuracy according to	manufacturing standard 0.0500.9.0001,
	hysteresis fu however not checked
Contact force	1.7 N ± 20%
Standard contact point	without
Optional contact points	forms a, b, c, d or e



Digital Thickness Gauge FD 50

Digital Thickness Gauge FD 200/25



with lifting device

with lifting device

The large digital display has a good visual perception for easy reading of the measuring result. While the model FD 50 together with stand 2.1670 can be used as table model, the model FD 200/25 with reinforced frame is supplied with support for use as table model.

The use of aluminium for the robust body of the instruments makes them light and easy to handle.

Digital Thickness Gauge FD 50 with lifting device		
Resolution	0.001 mm / .00005"	
Range	12.5 mm / .500"	
Depth of jaw	50 mm	
Power supply	on Lithium battery 3 V	
Battery life	8000 h	
Output	RS 232 or USB	
Working temperature	+5 °C - +40 °C	
Maximum error	5 μm, hysteresis fu not checked	
Contact force	0.7 N ± 20%	
Standard contact point	form c	
Optional contact points	forms a, b, d or e	

Digital Thickness Gauge FD 200/25 with lifting device		
0.001 mm / .00005"		
25 mm / 1"		
200 mm		
on Lithium battery 3 V		
8000 h		
RS 232 or USB		
+5 °C - +40 °C		
5 μm, hysteresis fu not checked		
1.8 N ± 20%		
form c		
forms a, b, d or e		



Spare Dial Gauges are available for all Digital Thickness Gauges. They will be delivered without contact point and without lifting device. Contact points forms a, b, c, d and e are available on request.

For all Digital Thickness Gauges except for models JD 50 TOP, FD 50 TOP and JD 100 TOP the data connection cable DCPRMD 232, illustrated on page 132, can be used as suitable accessory.

SPARE DIAL GAUGES FOR DIGITAL THICKNESS GAUGES

Spare Dial Gauges are available for all Digital Thickness Gauges. They will be supplied without contact point and without lifting device.

For Digital Thickness Gauges the data cables illustrated below are available at an extra charge.

Spare Gauges for Digital Thickness Gauges				
Spare Dial Gauge for	Resolution	Range	extension for contact points form a and b (not included in the scope of delivery)	Data cable
JD 50	0.01 mm	12.5 mm	3.2236-0	DCPRMD 232 / DCPRMD USB
JD 50 TOP	0.01 mm	12.5 mm	3.2236-0	DCMV 232, DCMV USB
ID 100 TOP	0.01 mm	12.5 mm	3.2236-0	C or DCMV DIGIMATIC
JD 100	0.01 mm	12.5 mm	3.2236-0	DCPRMD 232 / DCPRMD USB
JD 50/25	0.01 mm	25 mm	3.2236-1	DCPRMD 232 / DCPRMD USB
D 100/25	0.01 mm	25 mm	3.2236-1	DCPRMD 232 / DCPRMD USB
D 200	0.01 mm	12.5 mm	3.2236	DCPRMD 232 / DCPRMD USB
D 300	0.01 mm	12.5 mm	3.2236	DCPRMD 232 / DCPRMD USB
D 200/25	0.01 mm	25 mm	3.2236	DCPRMD 232 / DCPRMD USB
D 50 W	0.01 mm	12.5 mm	_	DCPRMD 232 / DCPRMD USB
D 50	0.001 mm	12.5 mm	3.2236-0	DCPRMD 232 / DCPRMD USB
D 50 TOP	0.001 mm	12.5 mm	3.2236-0	DCMV 232, DCMV USB
				or DCMV DIGIMATIC
D 50/25	0.001 mm	25 mm	3.2236-1	DCPRMD 232 / DCPRMD USB
D 100/25	0.001 mm	25 mm	3.2236-1	DCPRMD 232 / DCPRMD USB
D 200/25	0.001 mm	25 mm	3.2236	DCPRMD 232 / DCPRMD USB

Data cable DCPRMD 232

In standard version 3 m long, maximum length 15 m. SUB-D jack 9 – pin / F.

Data cable DCMV 232

In standard version 2 m long. SUB-D jack 9 – pin.





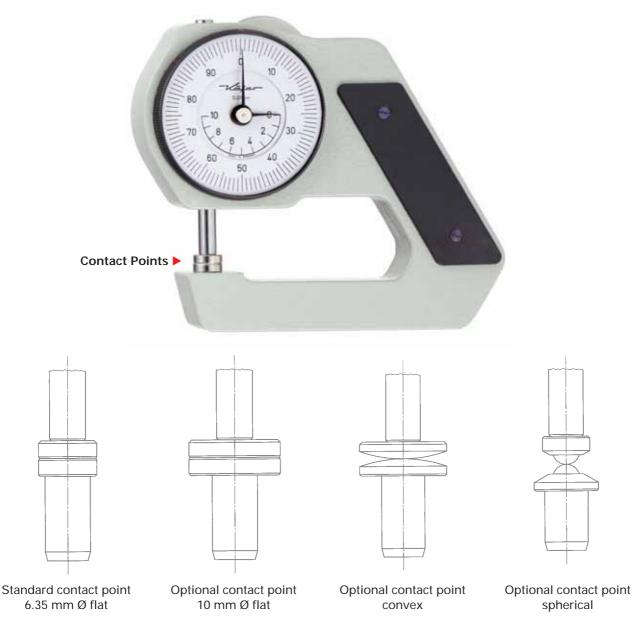
Contact points

for Pocket Dial Thickness Gauges

Pocket Dial Thickness Gauges are used for measuring the thickness of a very wide range of materials such as leather, paperboard, paper, felt, rubber, glass, sheet, metal, films, plywood and plastics. The shape of the contact points should be adapted to the material being measured. If other contact points than the standard contact points are required then this is to be stated in the order. (Example: J 45 with spherical contact points).

Standard contact points 6.35 mm Ø flat will be supplied unless otherwise stated on the order. The other three anvils shown below are available on request. The type of contact point does not affect the price of the Dial Thickness Gauge. Please note that the contact points are not interchangeable.

The Thickness Gauges K 15, K 15/2, J 15 and J 45 with contact points 10 resp. 14 mm \emptyset , ground down at the rear, are available at a surcharge. In this case the instrument is placed flat down on the table and is thus best suited for batch measurements of small components.



Pocket Dial Thickness Gauge K 15 Pocket Dial Thickness Gauge K 15/2

The Pocket Dial Thickness Gauges K 15 and K 15/2 are supplied with flat contact points 6.35 mm Ø if no other form of contact points is ordered. When ordering, please state whether you require another form of contact points than 6.35 mm Ø flat. The optional contact points 10 mm Ø flat, convex or spherical are supplied at the same price. As the contact points are pressed in into the frame they are not individually exchangeable.

On request the Pocket Dial Thickness Gauges K 15 and K 15/2 can be supplied with a spindle blocking screw. The instruments can easily be set to zero by turning the knurled bezel.

Pocket Dial Thickness Gauge K 15	
Reading	0.1 mm
Range	10 mm
Range per revolution	10 mm
Depth of jaw	15 mm
Accuracy according to	manufacturing standard 0.0500.9.0004,
	hysteresis fu however not checked
Standard contact point	6.35 mm Ø flat
Optional contact points	10 mm Ø flat, convex or spherical

Pocket Dial Thickness Gauge K 15/2	
Reading	0.1 mm
Range	20 mm
Range per revolution	10 mm
Depth of jaw	15 mm
Accuracy according to	manufacturing standard 0.0500.9.0004,
	hysteresis fu however not checked
Standard contact point	6.35 mm Ø flat
Optional contact points	10 mm Ø flat, convex or spherical
-	





Pocket Dial Thickness Gauge J 12

Pocket Dial Thickness Gauge J 15



The Pocket Dial Thickness Gauge J 12 is light and handy. Solidly made, it has a wide application for measuring accurately within its measuring range of 8 mm.

The Pocket Dial Thickness Gauge J 15 distinguishes itself distinctly by its up to date and ergonomical design.

The Pocket Dial Thickness Gauge J 15 is equipped with plastic insulating plates. It is supplied in a convenient box with transparent lid.

The Pocket Dial Thickness Gauge J 45 is of similar design except for the jaw depth of 45 mm.

Pocket Dial Thickness G	auge J 12
Reading	0.01 mm
Range	8 mm
Range per revolution	1 mm
Depth of jaw	12 mm
Accuracy according to	DIN 878
	hysteresis fu however not checked
Standard contact point	6.35 mm Ø flat
Optional contact point	spherical

Pocket Dial Thickness Gauge J 15	
Reading	0.01 mm
Range	10 mm
Range per revolution	1 mm
Depth of jaw	18 mm
Accuracy according to	DIN 878
	hysteresis fu however not checked
Standard contact point	6.35 mm Ø flat
Optional contact points	10 mm Ø flat, convex or spherical





The contact points are in contact when the Pocket Dial Thickness Gauges J 12 and J 15 are not in use. The serrated lifting wheel opens them for the insertion of the component. The size can be easily read off the scale. The instruments can be zeroed by using the knurled adjusting bezel.

Standard contact points 6.35 mm Ø will be supplied unless otherwise stated on the order. The optional contact points are available on request. The type of the contact point does not affect the price of the Pocket Dial Thickness Gauges. Please note that the contact points are not interchangeable.

A special version of the model J 15 for checking of drill core diameters up to max. 4 mm is equipped with contact points made of tungsten carbide according to drawing 791030/3. Please request our offers.

Dial Thickness Gauge J 50 R

This model has side discs at the lower roller for guiding the thread. It is therefore suited for measuring the thickness of wires and threads especially in continuous motion.

Dial Thickness Gauge J 50 R with side discs	
Reading	0.01 mm
Range	5 mm
Range per revolution	1 mm
Bezel-Ø	58 mm
Depth of jaw	50 mm
Standard contact point	rollers with side discs
Width of the rollers	8.7 mm
Ø of the rollers	8.4 mm



Model shown: J 50 R without side discs

Dial Thickness Gauge J 50 R

without side discs

This model has no side discs at the lower roller. It is therefore suited for the measurement of paper, foil, metal and sheet.

Dial Thickness Gauge J 50 R without side discs	
Reading	0.01 mm
Range	5 mm
Range per revolution	1 mm
Bezel-Ø	58 mm
Depth of jaw	50 mm
Standard contact point	rollers without side discs
Width of the rollers	8.7 mm
Ø of the rollers	8.4 mm

Thickness Gauges with roller contact points are available in many variants:

- Dial Thickness Gauge K 50 R reading 0.1 mm, range 10 mm
- Dial Thickness Gauge J 50/3 R reading 0.01 mm, range 20 mm
- Dial Thickness Gauge K 100 R reading 0.1 mm, range 10 mm depth of jaw 100 mm
- Dial Thickness Gauge K 200 R reading 0.1 mm, range 10 mm depth of jaw 200 mm
- Dial Thickness Gauge J 200 R reading 0.01 mm, range 10 mm depth of jaw 200 mm
- Dial Thickness Gauge F 50 R reading 0.001 mm, range 5 mm depth of jaw 50 mm
- Digital Thickness Gauge JD 50 R resolution 0.01 mm / .0005" range 12.5 mm / .500" depth of jaw 50 mm
- Digital Thickness Gauge JD 100 R resolution 0.01 mm / .0005" range 12.5 mm / .500" depth of jaw 100 mm
- Digital Thickness Gauge FD 50 R resolution 0.001 mm / .00005" range 12.5 mm / .500" depth of jaw 50 mm

Please request our offers.

Wall Thickness Gauge JD 50 W

Wall Thickness Gauge J 50 W



with digital reading

with analogue reading

These Thickness Gauges allow accurate and fast measurement of the thickness of tube walls. They are equipped with contact points 6 mm Ø which have at their end a collar with a radius of 1 mm. This enables it to check tubes which still have a burr from parting.

A ground contact point pin of 6 mm Ø is included.

Wall Thickness Gauge JD 50 W with digital reading	
Resolution	0.01 mm / .0005"
Range	12.5 mm / .500"
Depth of jaw	50 mm
Power supply	on Lithium battery 3 V
Battery life	8000 h
Output	RS 232 or USB
Working temperature	+5 °C - +40 °C
Maximum error	20 μm

Wall Thickness Gauge J 50 W with analogue reading	
Reading	0.01 mm
Range	10 mm
Range per revolution	1 mm
Depth of jaw	50 mm
Bezel-Ø	58 mm
Accuracy according to	DIN 878
	hysteresis fu however not checked



Foil Dial Thickness Gauge F 1000/30

1 pointer revolution = 0.2 mm

Foil Thickness Gauge F 1000/30 is mainly used to measure the thickness of thick foils. It has a higher permissible deviation span than the models shown on page 139.

Its pointer revolution of 0.2 mm instead of 0.1 mm minimizes the impact of differences in temperature or other environmental influences. Therefore there is less need to set the hand to 0 by turning the plexi glass cover compared to the more accurate and more sensitive models F 1101/30 and F 1101/30-0.1.

The contact force is approximately 2.2 N. On request this instrument can be supplied at an extra charge with a lower contact force of 0.7 N or with a higher contact force of 3 N.

Foil Dial Thickness Ga	auge F 1000/30
Reading	0.001 mm
Range	1 mm
Depth of jaw	30 mm
Range per revolution	0.2 mm
Dial reading	0-100 / 0-100
Plexi glass	glare free
Bezel-Ø	58 mm
Accuracy according to	manufacturing standard 0.0500.9.0001,
	hysteresis fu however not checked
Standard contact point	6.35 mm Ø flat
Optional contact points	10 mm Ø flat,
	upper contact point convex r 15 or r 40,
	lower contact point 6.35 mm Ø flat
	lower contact point convex r 15
	spherical



The frame has the required rigidity, the insulation of the handle prevents transfer of heat from the hand of the user to the sensitive mechanical parts of the Dial Gauge.

Foil Dial Thickness Gauges F 1101/30 and F 1101/30-0.1



with extra accurate movement

Foil Dial Thickness Ga	auge F 1101/30
Reading	0.001 mm
Range	1 mm
Range per revolution	0.1 mm
Dial reading	0-100
Plexi glass	glare free
Bezel-Ø	58 mm
Accuracy according to	manufacturing standard 0.0500.9.0010,
	hysteresis fu however not checked
Standard contact point	6.35 mm Ø flat
Optional contact points	10 mm Ø flat,
	upper contact point convex r 15 or r 40,
	lower contact point 6.35 mm Ø flat
	lower contact point convex r 15
	spherical

Foil Dial Thickness Ga	auge F 1101/30-0.1
Reading	0.001 mm
Range	0.1 mm
Range per revolution	0.1 mm
Dial reading	0-100
Plexi glass	glare free
Bezel-Ø	58 mm
Maximum error	1.5 µm
Standard contact point	6.35 mm Ø flat
Optional contact points	10 mm Ø flat,
	upper contact point convex r 15 or r 40,
	lower contact point 6.35 mm Ø flat
	lower contact point convex r 15
	spherical



These handy instruments are used exclusively to measure the thickness of thin foils. The frame has the required rigidity, the insulation of the handle prevents transfer of heat from the hand of the user to the sensitive mechanical parts of the Dial Gauge.

Model F 1101/30-0.1 is the most accurate Foil Thickness Gauge in our range. Its range is limited to one revolution or 0.1 mm.

The contact force is approximately 1.5 N. On request these instruments can be supplied at an extra charge with a lower contact force of 0.7 N.

Digital Foil Thickness Gauges FD 1000/30-3

Digital Foil Thickness Gauge FD 1000/30-3 is mainly used to measure the thickness of foils.

The frame has the required rigidity, the insulation of the handle prevents transfer of heat from the hand of the user to the sensitive mechanical parts of this Digital Foil Thickness Gauge.

The digital readout makes the reading of the measurement very easy. The measured value is clearly indicated on the display of the Thickness Gauge.

The contact force is 2 N. On request the instrument can be supplied with a lower contact force of 0.7 N.

Digital Foil Thickness Gauge FD 1000/30-3	
Resolution	0.001 mm / .00005"
Range	3 mm / .120"
Depth of jaw	30 mm
Digital display LCD, heig	nt of digits 11 mm
Battery life	8000 h
Output	RS 232 or USE
Maximum error	3 µm
Standard contact point	6.35 mm Ø fla
Optional contact points	10 mm Ø flat
	upper contact point convex r 15 or r 40
	lower contact point 6.35 mm Ø flat
	lower contact point convex r 15
	spherica



Fleece Dial Thickness Gauge 9073-2

to DIN EN ISO 9073/2 - edition 1997-2

This Dial Thickness Gauge is used exclusively to measure the thickness of normal fleece to DIN EN ISO 9073/2 (part 5.1). It is equipped with special contact points and has a special contact force to meet DIN EN ISO 9073/2 requirements.

The concentric millimetre pointer allows easy and safe reading of the Dial Thickness Gauge.

Fleece Dial Thickness Gauge 9073-2	
Reading	0.01 mm
Range	28 mm
Range per revolution	1 mm
Bezel-Ø	58 mm
Depth of jaw	200 mm
Accuracy according to	manufacturing standard 1.0200.9.0014
	hysteresis fu however not checked
Lower contact point	108 mm dia. flat
Upper contact point	56.5 mm dia. flat



In addition Fleece Dial Thickness Gauge to DIN EN ISO 5084 – edition 1996 can also be supplied. The technical data is the same as above, but it has an upper contact point diameter of 50 mm and a lower contact point diameter of 108 mm. This Thickness Gauge is supplied with an additional weight of 185 gram, which has to be mounted at its top in order to achieve the stipulated measuring pressure. Please request a quotation.

Corrugation Dial Thickness Gauge J 50/3 WP

to EN 494

This handy Dial Thickness Gauge is used exclusively to measure the thickness of fibre - cement profiled sheet and other corrugated plates or irons. It is equipped with special contact points which have a camber of 2 mm and a width of 10 mm.

The concentric millimetre pointer allows easy and safe reading of the Dial Thickness Gauge.

Corrugation Dial Thickness Gauge J 50/3 WP to EN 494	
Reading	0.01 mm
Range	20 mm
Range per revolution	1 mm
Bezel-Ø	58 mm
Accuracy according to	manufacturing standard 1.0200.9.0014,
	hysteresis fu however not checked
Standard contact point	radius 2 mm



In addition other purpose made Dial Thickness Gauges i.e. for leather or Pocket Dial Thickness Gauges for gauging precious stones are available on request.